

Minority

Impact Report

1Q 2023



Minority CARES Impact Report 10 2023

On Juneteenth of 2020, Community Capital Management (CCM) announced the launch of its new initiative, Minority Community Advancement Racial Empowerment Strategy (CARES). The program allows institutional and retail investors the opportunity to direct their fixed income capital to advance racial equality, tackle social disparities, and help build an economy that provides opportunities for everyone from affordable housing to access to capital – the basic building blocks of income equality. Minority CARES anticipates investing over \$2 billion over the next five years in market-rate bonds that align with the values of social justice, improvement in the lives of those in historically marginalized communities, and increased economic opportunity for people of color.

Minority CARES utilizes CCM's bespoke investment-grade fixed income impact strategy already available on major platforms and in various impact investing models. It looks to invest in market-rate and well-researched bonds that have direct and measurable positive societal impacts to minority individuals, families, and communities and includes investments made in majority-minority census tracts (greater than 50%) along with eight of CCM's existing impact themes. All of the investments made in Minority CARES are subject to CCM's pioneering use of proceeds analysis and tracked within CCM's proprietary impact database for reporting and transparency.

Minority CARES Highlights as of 3/31/20231

\$1.8B

Investment in initiative on behalf of clients since its launch

49 States

Including Washington, D.C

Number of states where capital targeting Minority CARES has been directed

1,557 Loans

Number of loans to minority borrowers

\$1.0B

Dollar amount invested in 1,702 unique majorityminority census tracts²

828 Loans

Number of loans to minority women borrowers

149,275 Units

Number of affordable rental housing units in Minority CARES initiative \$250m

Dollar amount invested in 212 unique racially/ethnically concentrated areas of poverty (R/ECAP)³ A majority-minority census tract has a population that is at least 50% minorities, which means that more than half of individuals in the census tract are minorities, i.e. Black, Asian, Hispanic, Asian-Pacific Islander, and/or Native American.

To assist communities in identifying racially/ethnically-concentrated areas of poverty (R/ECAPs), HUD has developed a census tractbased definition of R/ECAPs. The definition involves a racial/ethnic concentration threshold and a poverty test.⁴

While gender lens is not one of the eight identified impact themes in the minority CARES initiative, we thought it was worthwhile to share this additional level of data given women's fight for gender equality and their ongoing need for safe, decent, and affordable housing.

¹ All data are approximate figures. All data in this report is since the launch of the initiative on 06/19/20 to 3/31/2023. An internal audit in the third quarter reclassified some investments and impact metrics in Minority CARES.

² As of 06/30/21, we updated our count of majority-minority census tracts so that each census tract counts as one unique tract even if there are multiple investments in one majority-minority census tract.

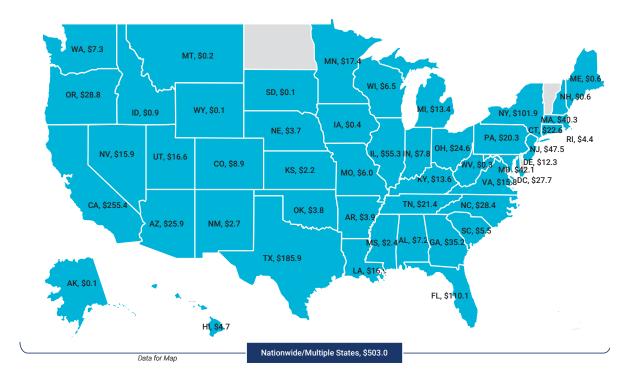
³ As of 06/30/21, we updated our count of R/ECAPs so that each census tract counts as one unique tract even if there are multiple investments in one R/ECAP.

⁴ https://hudgis-hud.opendata.arcgis.com/datasets/56de4ed-ea8264fe5a344da9811ef5d6e_0

Minority CARES Geographic Impact

(in \$Millions)

CCM has invested \$1.8 billion nationwide in Minority CARES on behalf of its clients. The following map shows state-by-state impact.

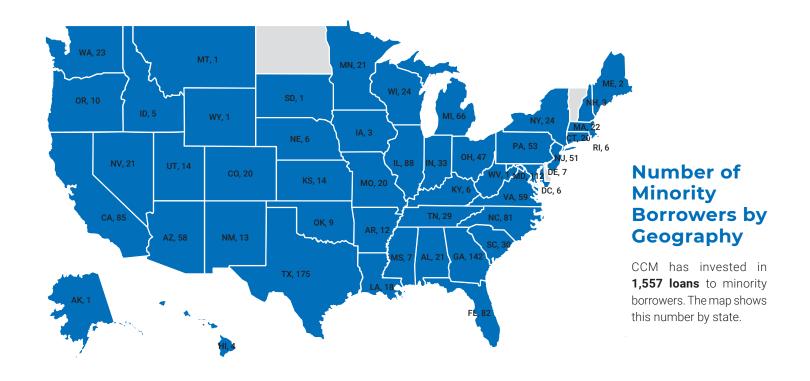


Minority CARES and Impact Themes

The chart below shows how the investments in Minority CARES align with all of CCM's impact themes, with each investment aligning with at least one of the eight themes in the program.

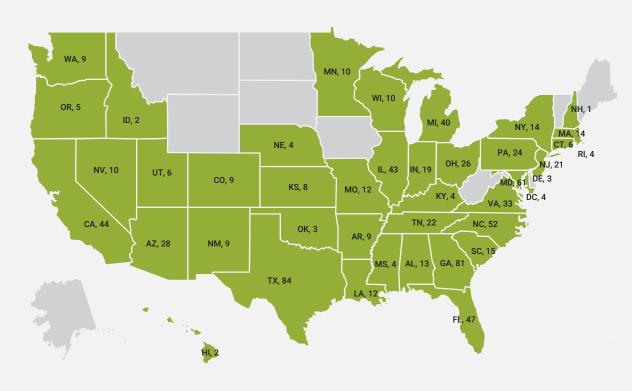


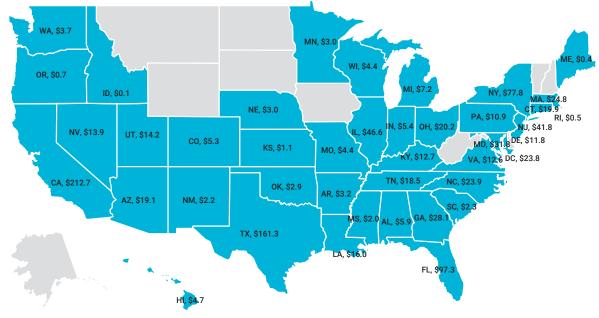
 Arts, Culture, and the Creative Economy Disaster Recovery, Resilience, and Remediation Economic Inclusion Education and Childcare Enterprise Development and Jobs Environmental Sustainability 	.3% .7% .4%
 Disaster Recovery, Resilience, and Remediation Economic Inclusion Education and Childcare Enterprise Development and Jobs Environmental Sustainability 	
 Economic Inclusion Education and Childcare Enterprise Development and Jobs Environmental Sustainability 	.4%
Education and Childcare 3 Enterprise Development and Jobs 5 Environmental Sustainability 8	
Enterprise Development and Jobs 5 Environmental Sustainability 8	.4%
Environmental Sustainability 8	.8%
	.6%
• Gender Lens 4	.8%
	.9%
Healthy Communities	.9%
Human Empowerment 4	.6%
Minority Advancement 18	.9%
Neighborhood Revitalization 1	.5%
Poverty Alleviation 9	.0%
Rural Community Development 1	.3%
Seniors, Veterans, and the Disabled	.8%
Sustainable Agriculture	.070
Transit-Oriented Development 2	.6%



Number of Minority Women Borrowers by Geography

CCM has invested in **828 loans** to minority women borrowers. The map shows this number by state.



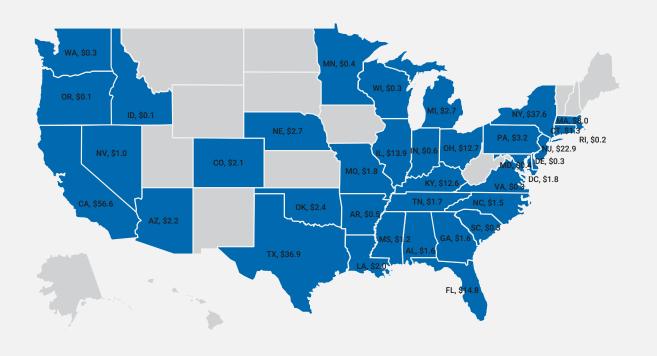


Majority-Minority Census Tracts

CCM invested \$1 billion in 1,702 unique majorityminority census tracts. The map shows the dollar amounts invested in majorityminority census tracts by state (in \$Millions).

R/ECAP Census Tracts

CCM invested \$250 million in 212 unique R/ECAPs. The map shows the dollar amounts invested in R/ECAP census tracts by state (in \$Millions).



Impact Stories: Minority CARES Investments

Davisville Apartments

Location: Davis, CA | Sector: Agency CMBS

Davisville Apartments is an affordable rental property for seniors in Davis, California where all 70 units receive Section 8 assistance. The property is in a moderate-income, majority-minority, high-poverty census tract where 54% of the population are minorities and 34% lives below the poverty line. Davisville Apartments offers one- and two-bedroom apartments located near bus stations, recreational areas, dining, grocery stores, medical centers, pharmacies, and shopping centers. The apartment complex is less than a mile from the Davis Community Park which features picnic areas, open field space, athletic fields, a pet exercise area, and bike path connections to the intra-Davis Green belt, a nearly continuous stretch of parks and bike paths that stretch across Davis.

The Short Term Emergency Aid Committee (STEAC) food bank distributes to low-income residents at Davisville Apartments. STEAC is a non-profit volunteer-oriented organization whose purpose is to provide immediate, short-term emergency assistance with necessities to Yolo County families and individuals whose incomes are at or below the federal poverty level. Through the Helping Hands Program, the organization will provide low-income Yolo County residents with enough free food for three meals a day for five to seven days and coordinates a holiday program that includes food and gifts for all family members. During 2020, STEAC delivered over 38,000 meals to seniors and rural families, distributed over 24,000 meals from STEAC food pantries, delivered over 9,000 weekend meals to school

children, and distributed over 400 holiday gifts and meals to local families in Yolo County. STEAC has been providing immediate, short-term emergency aid to Yolo County since 1967 and has provided a critical safety net for those whose needs cannot be met by other charitable or government agencies. In addition to the Helping Hands Program and other food programs, STEAC offers programs that assist with rent, utilities, job readiness, and other necessities. From 2000 to 2020, STEAC helped over 70,000 individuals and families.



Image Source: https://www.apartments.com/davisville-apartments-davis-ca/92vhwr6/

Impact themes this investment helped support:

Affordable Housing

Poverty Alleviation

Mealthy Communities

& Seniors, Veterans, and the Disabled

Minority Advancement

Walk, Bike, Transit Scores

Walk Score

70

Bike Score

733

About CCM: Community Capital Management, LLC (CCM) is an investment adviser registered with the Securities and Exchange Commission. CCM was founded in 1998 and manages approximately \$4 billion in assets. The firm believes a fully integrated portfolio — one that includes environmental, social, and governance (ESG) factors — seeks to deliver strong financial performance while simultaneously having positive long-term economic and sustainable outcomes. CCM's strategies utilize an innovative approach to fixed income and equity investing by combining the positive outcomes of impact and ESG investing with rigorous financial analysis, an inherent focus on risk management, and transparent research. For more information, please visit: www.ccminvests.com.

Community Capital Management, LLC (CCM) is an investment adviser registered with the Securities and Exchange Commission under the Investment Advisers Act of 1940. Registration as an investment adviser does not imply a certain level of skill or training. The verbal and written communications of an investment adviser provide you with information you need to determine whether to hire or retain the adviser. Past performance is not indicative of future results. CCM has distinct investment processes and procedures relating to the management of investment portfolios for institutional clients. The firm's strategies are customized, rather than model-based, and utilize an innovative approach to fixed income and equity by combining the positive societal outcomes of impact and environmental, social, and governance (ESG) investing with rigorous financial analysis, an inherent focus on risk management, and transparent research. Bonds are subject to interest rate risk and will decline in value as interest rates rise. Stocks will fluctuate in response to factors that may affect a single company, industry, sector, or the market as a whole and may perform worse than the market. Different types of investments involve varying degrees or risk, and there can be no assurance that any specific investment will either be suitable or profitable for a client's investment portfolio. A sustainable in-vestment strategy that incorporates ESG critéria may result in lower or higher returns than an investment strategy that does not include such criteria. Im-pact figures mentioned are approximate values. Opinions, estimates, forecasts, and statements of market trends are based on current market conditions and are subject to change without notice. third party links, trademarks, service marks, logos and trade names included in this content are the property of their respective owners. The inclusion of a third party link is provided for reference and does not imply an endorsement or, association with, or adoption of the site or party by us. Acceptance of this material constitutes your acknowledgement and agreement that the Advisor does not make any express or im-plied representation or warranty as to the accuracy or completeness of the information contained herein and shall have no liability to the recipient or its representatives relating to or arising from the use of the information contained herein or any omissions there from. Any of the securities identified and described herein are for illustrative purposes only. Their selection was based upon nonperformance-based objective criteria, including, but not limited to, the security's social and/or environmental attributes. It should not be assumed that the recommendations made in the future will be profitable or will equal the performance of the securities identified. For a full list of relevant disclosures, please visit https://www.ccminvests.com/ regulatory-disclosures/.